## **Huntsville Forester**



## **Summary Report**

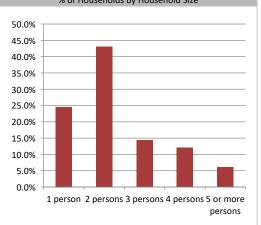
April 12, 2022

Market information			
Average Household Spending / Yr			
Mortgage payments	\$	5,503	
Cell Phone, Pager & Services	\$	1,082	
Internet Access Services	\$	498	
Home Renovations	\$	1,566	
Retirement & pension fund payments	\$	1,425	
Lotteries	\$	739	
Health Insurance	\$	462	
Household appliances	\$	743	
Furnishings	\$	1,589	
Computer hardware	\$	178	
Auto/Truck Purchase	\$	5,725	
Auto/Truck Rental or Lease	\$	198	
Air Travel	\$	190	

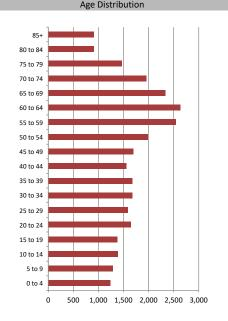
Age of Home Owners		
15 to 24 years	188	1.5%
25 to 34 years	1,330	10.7%
35 to 44 years	1,759	14.1%
45 to 54 years	1,965	15.8%
55 to 64 years	2,734	22.0%
65 to 74 years	2,499	20.1%
75 years or over	1,967	15.8%

Household Income

Population & Household Summary		
Total Population	29,899	
Population Growth 2016-2021	7.5%	
Population Growth 2021-2026	4.7%	
Total Households	12,442	
Household Growth 2016-2021	7.0%	
Household Growth 2021-2026	4.6%	
% of Households with Children	35.3%	
% of Households - Married w/ Kids	26.0%	
% of Households - Single Parent	9.3%	
% of Households by Household Size		





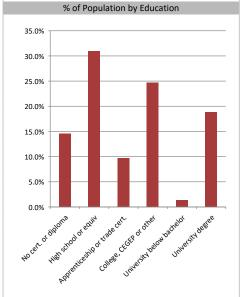


Average Househ Median Househ		\$103,418 \$83,162		
Households by Income				
\$ 200K and over				
\$ 150K - \$200K				
\$ 125K - \$ 150K				
\$ 100K - \$ 125K				
\$ 80K - \$100K				
\$ 60K - \$80K				
\$ 40K - \$60K				
\$ 20K - \$40K				
Under \$20K				
(	o 40 '40 '40	2,600 2,500		

Visible Minorities & Language		
Population by Visible Minority		
Chinese	0.1%	
South Asian	0.4%	
Black	0.8%	
Filipino	0.1%	
Latin American	0.1%	
Southeast Asian	0.1%	
Arab	0.0%	
West Asian	0.0%	1
Korean	0.1%	1
Japanese	0.0%	1
Visible minority, n.i.e.	0.3%	
Multiple visible minorities	0.1%	•
Population by Mother Tongue		
Single Responses	99.5%	
English	93.8%	
French	1.4%	1
Non-Official languages	4.3%	1
Multiple responses	0.5%	1

No cert. or diploma	3,722	14.6%
High school or equiv	7,880	30.9%
Apprenticeship or trade cert.	2,473	9.7%
College, CEGEP or other	6,292	24.7%
University below bachelor	352	1.4%
University degree	4,793	18.8%

Educational Attainment (15 Yrs +)



Powered by Sitewise Pro Data Source: Environics Analytics

## **Huntsville Forester**



## **Distribution Map**

