Kenora, Lake of the Woods Enterprise

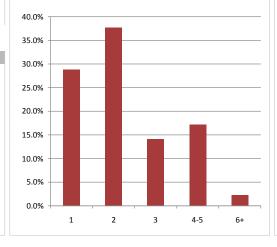
adøreach

Market Information Average Household Spending / Yr Mortgage payments 3.847 Ś Cell Phone, Pager & Services 1,048 \$ **Internet Access Services** \$ 478 Home Renovations Ś 2.169 Retirement & pension fund payments \$ 1,785 Lotteries \$ 839 Health Insurance \$ 574 Household appliances \$ 407 \$ Furnishings 980 Computer hardware Ś 158 Auto/Truck Purchase \$ 6,853 Auto/Truck Rental or Lease \$ 70 Air Travel Ś 559

Age of Home Owners				
15 to 24 years	280	2.9%		
25 to 34 years	1,438	15.0%		
35 to 44 years	1,371	14.3%		
45 to 54 years	1,731	18.1%		
55 to 64 years	2,140	22.4%		
65 to 74 years	1,503	15.7%		
75 years or over	1,109	11.6%		

Population & Household Summary Total Population 22,858 Population Growth 2012-2017 2.2% Population Growth 2017-2022 2.6% **Total Households** 9,572 Household Growth 2012-2017 4 4% Household Growth 2017-2022 3.6% % of Households with Children 37.6% % of Households - Married w/ Kids 25.5% % of Households - Single Parent 12.1%

% of Households by Household Size



Visible Minorities & Language

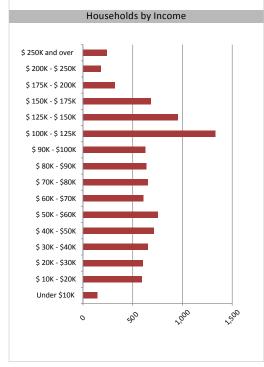
Age Cohorts Population: 25 yrs and under 6,489 28.4% Population: 25-54 yrs 36.6% 8,364 Population: Over 55 yrs 8,005 35.0% Median Age 43.8 Age Distribution 85+ 80 to 84 75 to 79 70 to 74 65 to 69 60 to 64 55 to 59 50 to 54 45 to 49 40 to 44 35 to 39 30 to 34 25 to 29 20 to 24 15 to 19 10 to 14 5 to 9

Household Income

\$94,537

\$82,046

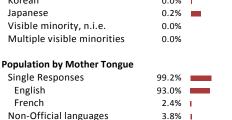
Average Household Income Median Household Income		
5	Average Household Income	
Median Household Income		
	Median Household Income	



Population by Visible Minority Chinese 0.2% South Asian 0.2% Black 0.0% 1 Filipino 0.6% Latin American 0.1% Southeast Asian 0.1% Arab 0.0% West Asian 0.0% Korean 0.0% 1 Japanese 0.2% Visible minority, n.i.e. 0.0% Multiple visible minorities 0.0%

opulation by mother rongae	
Single Responses	99.2
English	93.0
French	2.4

Multiple responses



0.8% ī

Educational Attainment (15 Yrs +)

1,000

1,500

2,000

2,500

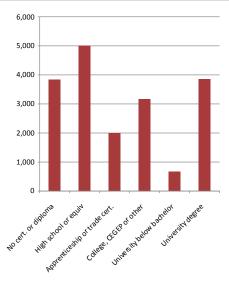
500

0 to 4

0

No cert. or diploma	3,833	20.7%
High school or equiv	5,012	27.1%
Apprenticeship or trade cert.	1,993	10.8%
College, CEGEP or other	3,169	17.1%
University below bachelor	662	3.6%
University degree	3,852	20.8%

% of Population by Education



Summary Report

January 9, 2018

Kenora, Lake of the Woods Enterprise

adøreach

Distribution Map

