Midland Penetanguishene Mirror



Summary Report

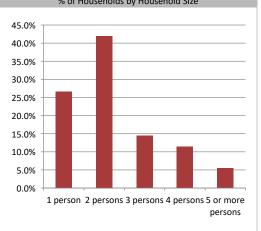
April 20, 2022

	Market Information			
Average Household Spending / Yr				
	Mortgage payments	\$	4,948	
	Cell Phone, Pager & Services	\$	1,150	
	Internet Access Services	\$	517	
	Home Renovations	\$	776	
	Retirement & pension fund payments	\$	1,483	
	Lotteries	\$	676	
	Health Insurance	\$	428	
	Household appliances	\$	676	
	Furnishings	\$	1,406	
	Computer hardware	\$	218	
	Auto/Truck Purchase	\$	6,352	
	Auto/Truck Rental or Lease	\$	175	
	Air Travel	\$	278	

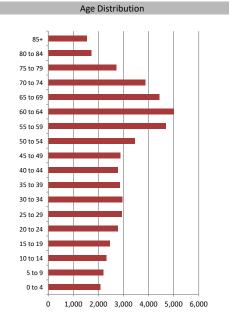
Age of Home Owners					
15 to 24 years	272	1.2%			
25 to 34 years	2,387	10.7%			
35 to 44 years	2,775	12.5%			
45 to 54 years	3,404	15.3%			
55 to 64 years	5,197	23.3%			
65 to 74 years	4,762	21.4%			
75 years or over	3,477	15.6%			

Household Income


Population & Household Summary			
Total Population	53,705		
Population Growth 2016-2021	7.3%		
Population Growth 2021-2026	8.0%		
Total Households	22,274		
Household Growth 2016-2021	6.7%		
Household Growth 2021-2026	7.8%		
% of Households with Children	35.0%		
% of Households - Married w/ Kids	23.2%		
% of Households - Single Parent	11.8%		
% of Households by Household Size			





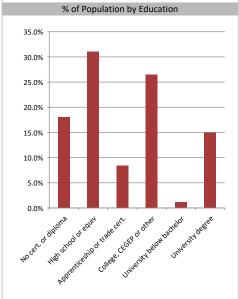


Average Household Income Median Household Income	\$92,375 \$72,438						
Households by Income							
\$ 200K and over							
\$ 150K - \$200K							
\$ 125K - \$ 150K							
\$ 100K - \$ 125K							
\$ 80K - \$100K							
\$ 60к - \$80к							
\$ 40K - \$60K							
\$ 20K - \$40K							
Under \$20K							
0 ,00 ,00 3,00	4,00 5,00						



No cert. or diploma	8,118	18.1%
High school or equiv	13,949	31.0%
Apprenticeship or trade cert.	3,764	8.4%
College, CEGEP or other	11,880	26.4%
University below bachelor	501	1.1%
University degree	6,721	15.0%

Educational Attainment (15 Yrs +)



Powered by Sitewise Pro Data Source: Environics Analytics

Midland Penetanguishene Mirror



Distribution Map

