Parkhill/Glencoe Gazette Transcript & Free Press



Summary Report

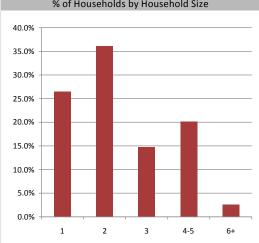
January 10, 2018

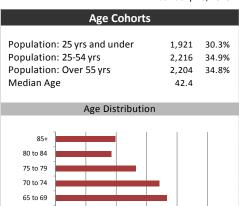
iviarket information		
Average Household Spending	g / Yr	
Mortgage payments	\$	4,231
Cell Phone, Pager & Services	\$	980
Internet Access Services	\$	455
Home Renovations	\$	249
Retirement & pension fund payments	\$	1,168
Lotteries	\$	497
Health Insurance	\$	570
Household appliances	\$	681
Furnishings	\$	979
Computer hardware	\$	244
Auto/Truck Purchase	\$	6,031
Auto/Truck Rental or Lease	\$	112
Air Travel	\$	331

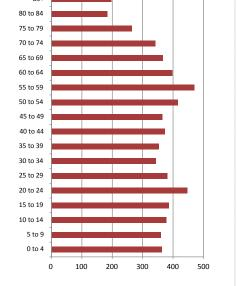
Age of Home Owners			
15 to 24 years	55	2.2%	
25 to 34 years	349	13.9%	
35 to 44 years	375	14.9%	
45 to 54 years	372	14.9%	
55 to 64 years	532	21.2%	
65 to 74 years	454	18.1%	
75 years or over	369	14.7%	

Household Income

Population & Household Summary			
Total Population	6,341		
Population Growth 2012-2017	4.1%		
Population Growth 2017-2022	4.0%		
Total Households	2,506		
Household Growth 2012-2017	5.4%		
Household Growth 2017-2022	4.0%		
% of Households with Children	42.5%		
% of Households - Married w/ Kids	33.3%		
% of Households - Single Parent	9.3%		
% of Households by Household Size			



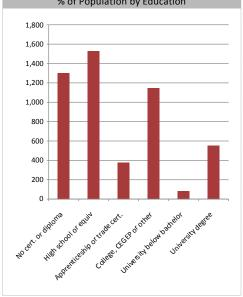




Average Household Inc Median Household Inc		77,151 53,641
Housel	holds by Income	
\$ 250K and over		
\$ 200K - \$ 250K		
\$ 175K - \$ 200K		
\$ 150K - \$ 175K		
\$ 125K - \$ 150K		
\$ 100K - \$ 125K		
\$ 90K - \$100K		
\$ 80K - \$90K		
\$ 70K - \$80K		
\$ 60K - \$70K		
\$ 50K - \$60K		
\$ 40K - \$50K		
\$ 30K - \$40K		
\$ 20K - \$30K		
\$ 10K - \$20K		
Under \$10K		
\	100 200 300 N	90

Population by Visible Minority Chinese	0.2%	
South Asian	0.2%	
Black	0.0%	
	0.1%	
Filipino		
Latin American	0.0%	
Southeast Asian	0.0%	
Arab	0.0%	
West Asian	0.0%	
Korean	0.0%	
Japanese	0.0%	
Visible minority, n.i.e.	0.0%	
Multiple visible minorities	0.0%	
Population by Mother Tongue		
Single Responses	99.6%	
English	94.5%	
French	0.8%	1
Non-Official languages	4.3%	1
Multiple responses	0.4%	1

Educational Attainment (15 Yrs +)		
No cert. or diploma High school or equiv Apprenticeship or trade cert. College, CEGEP or other University below bachelor University degree	1,302 1,530 378 1,144 85 554	26.1% 30.6% 7.6% 22.9% 1.7% 11.1%
% of Population by Educ	cation	



Powered by Sitewise Pro Data Source: Environics Analytics

Parkhill/Glencoe Gazette Transcript & Free Press adereach



