Stoney Creek News

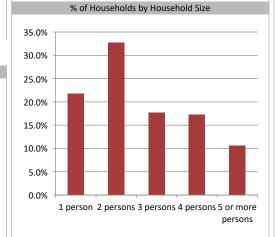
adøreach

Market Information

Average Household Spending / Yr			
Mortgage payments	\$	5,390	
Cell Phone, Pager & Services	\$	1,244	
Internet Access Services	\$	517	
Home Renovations	\$	955	
Retirement & pension fund payments	\$	1,903	
Lotteries	\$	1,086	
Health Insurance	\$	410	
Household appliances	\$	702	
Furnishings	\$	1,574	
Computer hardware	\$	246	
Auto/Truck Purchase	\$	6,351	
Auto/Truck Rental or Lease	\$	177	
Air Travel	\$	399	

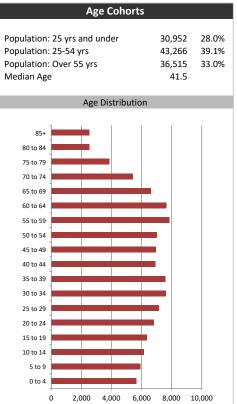
Age of Home Owners			
15 to 24 years	462	1.1%	
25 to 34 years	4,829	11.9%	
35 to 44 years	7,186	17.7%	
45 to 54 years	7,419	18.2%	
55 to 64 years	8,623	21.2%	
65 to 74 years	6,880	16.9%	
75 years or over	5,256	12.9%	

Population & Household Summary			
Total Population	110,733		
Population Growth 2016-2021	8.0%		
Population Growth 2021-2026	6.5%		
Total Households	40,656		
Household Growth 2016-2021	6.9%		
Household Growth 2021-2026	6.6%		
% of Households with Children	49.7%		
% of Households - Married w/ Kids	36.2%		
% of Households - Single Parent	13.4%		



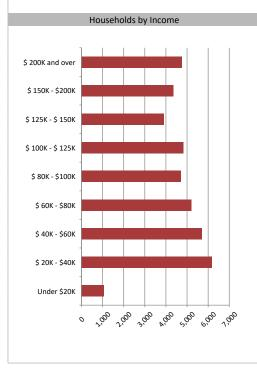
Summary Report

April 20, 2022



Household Income

Average Household Income	\$108,180
Median Household Income	\$89,276



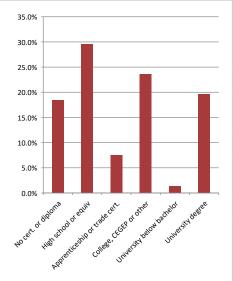
Visible Minorities & Language

Population by Visible Minority		
Chinese	0.8%	•
South Asian	9.5%	
Black	3.7%	
Filipino	0.8%	1 - C
Latin American	1.5%	
Southeast Asian	1.5%	
Arab	1.6%	
West Asian	0.7%	1
Korean	0.3%	1
Japanese	0.2%	1
Visible minority, n.i.e.	0.6%	
Multiple visible minorities	0.9%	•
Population by Mother Tongue		
Single Responses	97.3%	
English	65.8%	
French	1.2%	1
Non-Official languages	30.3%	
Multiple responses	2.7%	I.

Educational Attainment (15 Yrs +)

No cert. or diploma	16,872	18.4%
High school or equiv	27,088	29.5%
Apprenticeship or trade cert.	6,882	7.5%
College, CEGEP or other	21,621	23.6%
University below bachelor	1,266	1.4%
University degree	17,975	19.6%

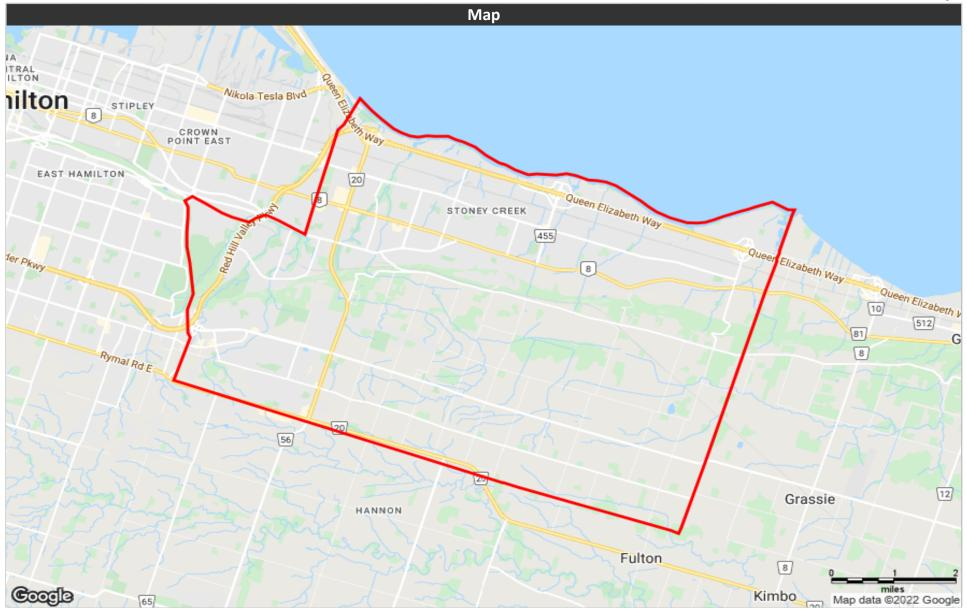
% of Population by Education



Stoney Creek News

adøreach

Distribution Map



Powered by Sitewise Pro