Alliston Herald

adereach

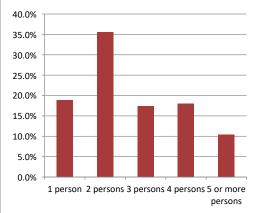
Market Information

Average Household Spend	ding / Yr	
Mortgage payments	\$	7,870
Cell Phone, Pager & Services	\$	1,446
Internet Access Services	\$	589
Home Renovations	\$	1,131
Retirement & pension fund payments	\$	1,990
Lotteries	\$	719
Health Insurance	\$	506
Household appliances	\$	858
Furnishings	\$	2,004
Computer hardware	\$	298
Auto/Truck Purchase	\$	8,754
Auto/Truck Rental or Lease	\$	246
Air Travel	\$	360

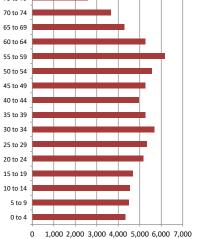
Age of Home Owners			
15 to 24 years	351	1.2%	
25 to 34 years	3,764	13.4%	
35 to 44 years	4,824	17.2%	
45 to 54 years	5,646	20.1%	
55 to 64 years	6,193	22.0%	
65 to 74 years	4,354	15.5%	
75 years or over	2,989	10.6%	

Population & Household Summary			
Total Population	80,208		
Population Growth 2016-2021	12.6%		
Population Growth 2021-2026	8.7%		
Total Households	28,120		
Household Growth 2016-2021	9.7%		
Household Growth 2021-2026	8.6%		
% of Households with Children	47.9%		
% of Households - Married w/ Kids	36.9%		
% of Households - Single Parent	11.0%		

% of Households by Household Size

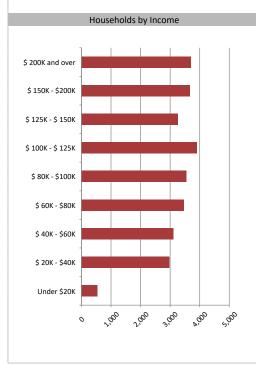


Age Cohorts Population: 25 yrs and under 23,255 29.0% Population: 25-54 yrs 32,093 40.0% Population: Over 55 yrs 24,860 31.0% Median Age 40.6 Age Distribution 85+ 80 to 84 75 to 79



Household Income

Average Household Income	\$119,285
Median Household Income	\$102,878



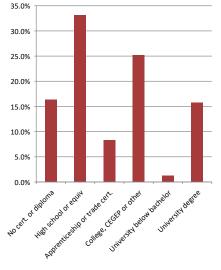
Visible Minorities & Language

Population by Visible Minority		
Chinese	0.6%	
South Asian	1.6%	
Black	1.6%	
Filipino	0.5%	
Latin American	1.0%	
Southeast Asian	0.3%	
Arab	0.2%	
West Asian	0.1%	1
Korean	0.2%	
Japanese	0.1%	
Visible minority, n.i.e.	0.3%	
Multiple visible minorities	0.4%	
Population by Mother Tongue		
Single Responses	98.8%	
English	85.6%	
French	2.9%	1
Non-Official languages	10.3%	1
Multiple responses	1.2%	I

Educational Attainment (15 Yrs +)

No cert. or diploma	10,631	16.4%
High school or equiv	21,553	33.2%
Apprenticeship or trade cert.	5,370	8.3%
College, CEGEP or other	16,379	25.2%
University below bachelor	837	1.3%
University degree	10,232	15.7%

% of Population by Education



Summary Report April 12, 2022

Alliston Herald

Map atesim Midhurst 26 10 26 Minesing [400] Sunnidale Corners Stayner 26 Shanty Bay 10 43 53 Duntroon Barrie 31 Georgina Island New Lowell Singhampton 9 Innisfil Feversham Utopia Mossington Park Creemore Ingus Stroud Vine Maxwell Innisfil Georgina 124 21 79 2 9 Borden Thornton **Balfour Beach** 39 4 Badjeros 48 21) Egbert 32 Honeywood 400 39 3 Station 9 15 Everett (10) **Beverley Isles** 5 89 Mansfield Dundalk 21) 13 Horning's New Mills Pinkerton Tecumseth Mu mur Mt Albert Bradford West 124 Gwillimbury Melancthon East Violet Hill Gwillimbury 1 30 17 Shelburne Newmarket Loretto 400 31 Keldon Colgan 89 25 Kettleby Aurora Mono 38 Bloomi 10 chomberg 50 404 27 18 Whitchur Cherry εk Palgrave Starrview Gormley 48 Acres King City 7 Orangeville 65 53 3 109 Nobleton Grand Valley Peepabun Richmond Hillies 24 109 Coocle Bolton Caledon East Map data ©2022 Google Caledon 24 Alton

adøreach

Distribution Map

Powered by Sitewise Pro