Parry Sound North Star



Summary Report

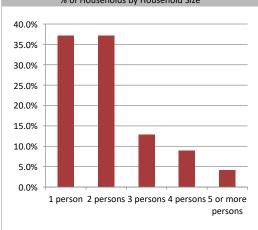
April 20, 2022

Market information		
Average Household Spending	g / Yr	
Mortgage payments	\$	2,207
Cell Phone, Pager & Services	\$	905
Internet Access Services	\$	447
Home Renovations	\$	2,812
Retirement & pension fund payments	\$	1,241
Lotteries	\$	1,036
Health Insurance	\$	310
Household appliances	\$	622
Furnishings	\$	1,191
Computer hardware	\$	122
Auto/Truck Purchase	\$	4,760
Auto/Truck Rental or Lease	\$	69
Air Travel	\$	123

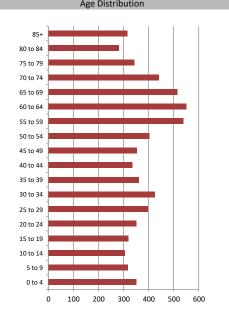
Age of Home Owners				
15 to 24 years	87	2.8%		
25 to 34 years	398	12.7%		
35 to 44 years	398	12.7%		
45 to 54 years	471	15.0%		
55 to 64 years	648	20.6%		
65 to 74 years	588	18.7%		
75 years or over	552	17.6%		

Household Income

Population & Household Summary	
Total Population	6,908
Population Growth 2016-2021	5.0%
Population Growth 2021-2026	1.3%
Total Households	3,142
Household Growth 2016-2021	4.5%
Household Growth 2021-2026	0.8%
% of Households with Children	32.0%
% of Households - Married w/ Kids	18.7%
% of Households - Single Parent	13.2%
% of Households by Household Size	





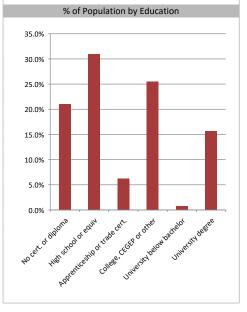


Average Household Income Median Household Income	\$76,955 \$61,185				
Households by Income					
\$ 200K and over					
\$ 150K - \$200K					
\$ 125K - \$ 150K					
\$ 100K - \$ 125K					
\$ 80K - \$100K					
\$ 60K - \$80K					
\$ 40K - \$60K					
\$ 20K - \$40K					
Under \$20K					
0 200	¹ 60 60 800 ¹ ,000				

Visible Minorities 8	& Langua	ge
Population by Visible Minority		
Chinese	1.0%	
South Asian	0.4%	Е
Black	1.6%	
Filipino	0.2%	
Latin American	0.0%	
Southeast Asian	0.3%	
Arab	0.1%	1
West Asian	0.8%	
Korean	0.5%	
Japanese	0.0%	
Visible minority, n.i.e.	0.0%	
Multiple visible minorities	0.0%	
Population by Mother Tongue		
Single Responses	99.2%	
English	93.3%	
French	1.6%	ī
Non-Official languages	4.3%	1
Multiple responses	0.8%	1

	· · · · · ·	
No cert. or diploma	1,182	21.0%
High school or equiv	1,737	30.9%
Apprenticeship or trade cert.	349	6.2%
College, CEGEP or other	1,432	25.5%
University below bachelor	43	0.8%
University degree	880	15.7%

Educational Attainment (15 Yrs +)



Powered by Sitewise Pro Data Source: Environics Analytics

Parry Sound North Star



Distribution Map

