Renfrew Mercury

adøreach

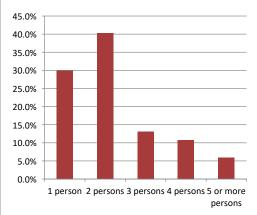
Market Information

Average Household Spending / Yr			
Mortgage payments	\$	3,921	
Cell Phone, Pager & Services	\$	967	
Internet Access Services	\$	494	
Home Renovations	\$	819	
Retirement & pension fund payments	\$	2,354	
Lotteries	\$	857	
Health Insurance	\$	669	
Household appliances	\$	765	
Furnishings	\$	1,493	
Computer hardware	\$	168	
Auto/Truck Purchase	\$	6,876	
Auto/Truck Rental or Lease	\$	141	
Air Travel	\$	147	

Age	of Home Owners	
15 to 24 years	196	1.6%
25 to 34 years	1,168	9.8%
35 to 44 years	1,470	12.4%
45 to 54 years	1,780	15.0%
55 to 64 years	2,771	23.3%
65 to 74 years	2,583	21.7%
75 years or over	1,914	16.1%

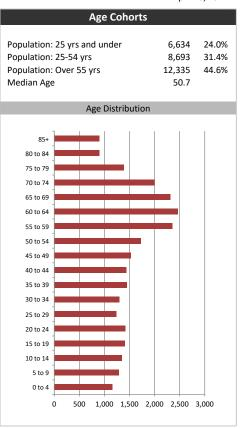
Population & Household Summary		
Total Population	27,662	
Population Growth 2016-2021	1.9%	
Population Growth 2021-2026	0.6%	
Total Households	11,882	
Household Growth 2016-2021	1.2%	
Household Growth 2021-2026	0.3%	
% of Households with Children	33.4%	
% of Households - Married w/ Kids	24.0%	
% of Households - Single Parent	9.5%	

% of Households by Household Size



Summary Report

April 20, 2022



	Household Income	
Average Housel Median Househ		\$87,732 \$70,975
	Households by Income	
\$ 200K and over		
\$ 150K - \$200K		
\$ 125K - \$ 150K		
\$ 100K - \$ 125K		
\$ 80K - \$100K		
\$ 60K - \$80K		
\$ 40K - \$60K		
\$ 20K - \$40K		
Under \$20K		
	0 50 rat 150 rat 250	3,000

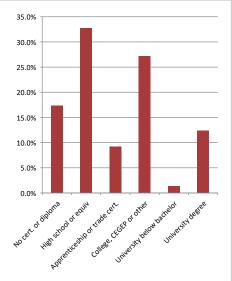
Visible	Minoriti	es & L	.anguage

Population by Visible Minority				
Chinese	0.3%			
South Asian	0.4%			
Black	0.3%			
Filipino	0.0%	•		
Latin American	0.1%			
Southeast Asian	0.1%			
Arab	0.0%			
West Asian	0.0%			
Korean	0.0%	1		
Japanese	0.0%	1		
Visible minority, n.i.e.	0.0%	•		
Multiple visible minorities	0.0%			
Population by Mother Tongue				
Single Responses	99.6%			
English	93.1%			
French	3.2%	1		
Non-Official languages	3.3%	1		
Multiple responses	0.4%	I.		

Educational Attainment (15 Yrs +)

No cert. or diploma	4,017	17.3%
High school or equiv	7,600	32.7%
Apprenticeship or trade cert.	2,135	9.2%
College, CEGEP or other	6,312	27.2%
University below bachelor	302	1.3%
University degree	2,868	12.3%

% of Population by Education



Renfrew Mercury

Map Laurentian Hills Lac-Sainte-Marie 301 Chapeau Petawawa 148 105 Mansfield-et-Pontefract Otter Lake Pembroke Low 366 26 Notre Campbell's Beachburg 41 Bay 56 301 Val-des Lac-des-Loups 7 366 366 Wakefield 148 Cobden 58 30 Shawville 60 67 A. 5 Golden Lal 303 653 Cantley Eganville 60 Killaloe 148 Chelsea Madawaska 512 (41) Barry's Bay 512 Gatin Renfrew 523 69 66 Foymount Amprior Otta 62 Kinburn Dacre Combermere 515 417 49 NEPEA Pakenham Palmer Rapids KANATA Calabogie .ake St Peter 29 514 Maynooth Griffith Mississippi [416] Station Mills 511 62 Munster Denbigh Carleton Place McArthurs Mills Birds Creek urt Bancroft 16 15 Lanark Ke 28 62 Weslemkoon 43 McDonalds Plevna 511 Corners Ardoch 509 Smiths Falls Merrickville Perth 43 20 Clarendon Gunter 7 miles Coogle Coe Hill Station Map data @2022 Google

adereach

Distribution Map

Powered by Sitewise Pro